## PERIMETER LED SECURITY LIGHTING SOLUTIONS

-CONDUIT 1/2"

1120-A Goffle Road Hawthorne, NJ 07506 cast-lighting.com 973.423.2303

**CAST LED Perimeter Wall Pack Light (CPWP1IR): Installation Instructions Wall & Junction Box Mount** 

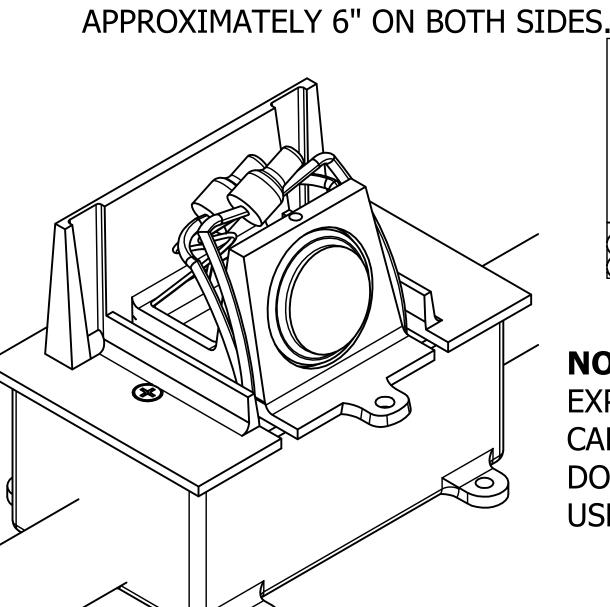
-CONDUIT 1/2"

WIRE TO NEXT FIXTURE

JUNCTION BOX

DRIVE CIRCUIT-FIXTURE WIRE

2. STRIP WIRES TO CONNECT TO THE LED MODULE & SECURE MODULE TO JUCTION BOX (HARDWARE INCLUDED)

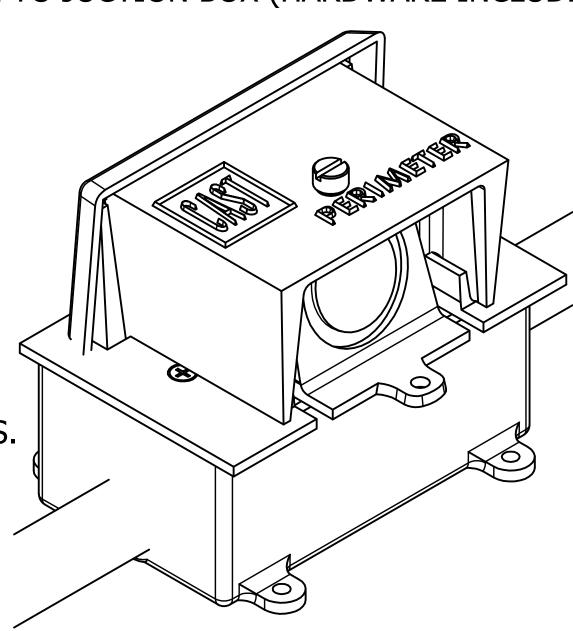


1. HOME RUN WIRE EXIT THE JUNCTION BOX

## **NOTICE:**

**EXPOSURE TO INFRARED** CAN CAUSE PERMANENT EYE INJURY. DO NOT LOOK DIRECTLY INTO INFRARED LED'S. USE PROPER EYE PROTECTION WHEN IN USE.

3. MAKE CRIMP CONNECTIONS USING THE WIRE CONNECTORS SUPPLIED WITH EACH FIXTURE. PUSH WIRE CONNECTORS INTO CAVITY WHEN CONNECTIONS ARE COMPLETE.

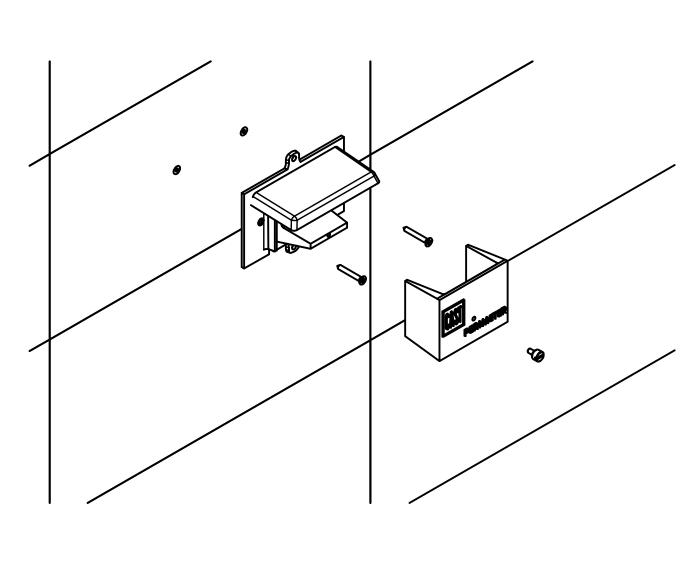


4. ONCE CONNECTIONS ARE COMPLETED ASSEMBLE FRONT COVER & SECURE IN PLACE WITH THUMB SCREW.

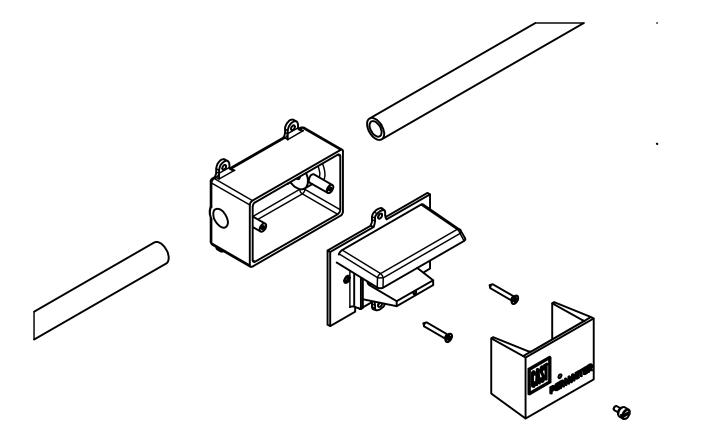
WIRE FROM TRANSFORMER



## **CAST LED Perimeter Wall Pack Light (CPWP1IR): Installation Instructions Wall & Junction Box Mount**

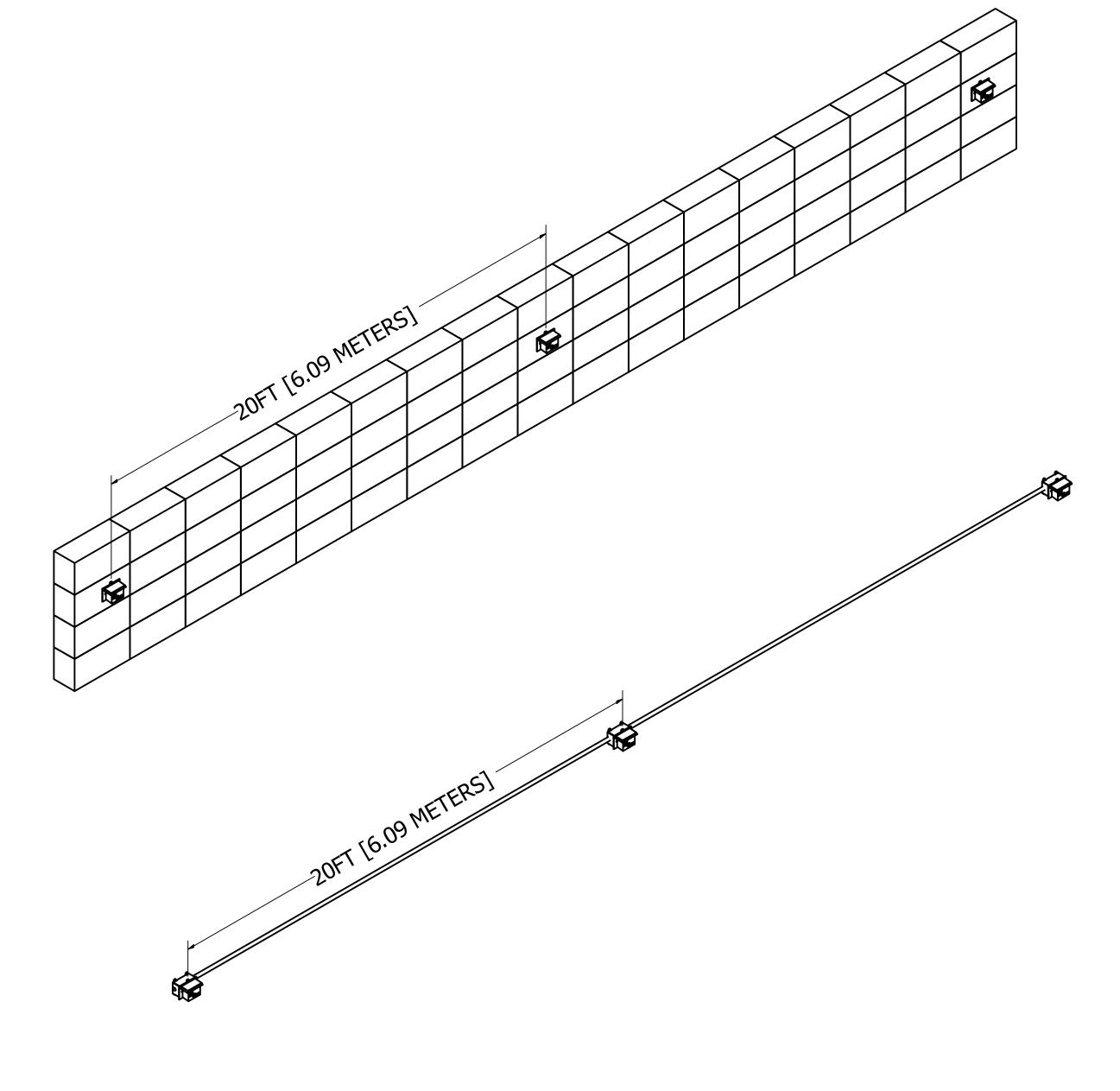


**OPTION 1: WALL MOUNT** 



**OPTION 2: JUNCTION BOX MOUNT** 

ATTACH FIXTURE TO CONCRETE WALL OR JUNCTION BOX USING THE HADWARE (PROVIDED)



FIXTURES ARE TYPICALLY INSTALLED AT 20FT (6.09 METERS) APART

2/2